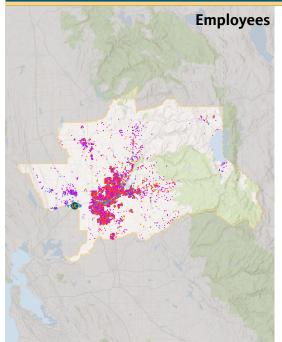
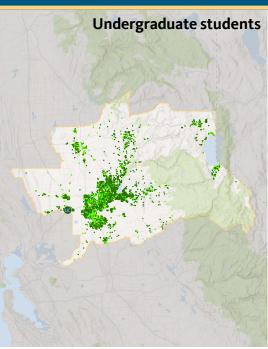
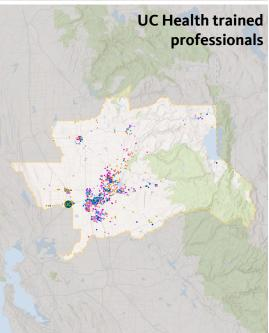
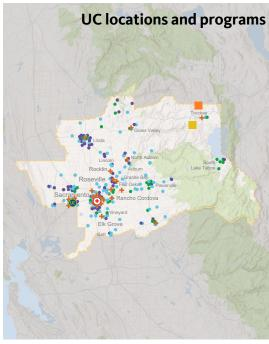
UNIVERSITY OF CALIFORNIA IN YOUR REGION











UC residents

PRIME student hometowns

Students represented

Sacramento Sierra

Home to UC Davis

UC economic impacts	Fall 2024 undergraduates		11,104		
Economic output	\$11.2B	Federal loan recipients	\$2.2M	542	
Employment impact	77,911	Cal grant recipients	\$12.6M	1.226	
Tax revenue	\$1.7 B	UC grant recipients	\$12.9M	1,526	
	-	Pell grant recipients	\$6.1M	1,304	
UC employees	35,728				
(Oct 2024; \$3.7B payroll)		no Pell grant		7,387	
Public service	17,571	• < \$2,000	0	397	
	,	• \$2,000	- \$3,999	566	
 Health services 	10,374	• \$4,000	2,133		
Instructional	4,773	• > \$6,000	0	621	
Research	3,010	. ,			
		UC locations and pr	ograms	930	
UC retirees (2024)	10,090				
UC alumni	43,250	 UC PRIME and patient care 		158	
	.5,250	 Health and nutrition 		319	
UC Health trained		 Food and agriculture 		116	
professionals	2,784	 Student and other: 		333	
Physicians	708	UC medical center.	/hospital	1	
Nurses	327				
 Optometrists 	51	UC Davis			
• Dentists	171	UC Natural Reserves			
 Veterinarians 	365				
• IIC residents	1 162	Sagehen Creek Field Station			

Not all locations are visible due to map scale, proximity, and/or colocaton.

1,162

4

Chickering American River Reserve

UNIVERSITY OF CALIFORNIA IN YOUR REGION

Employers of UC Alumni in Sacramento Sierra

State of California California State Assembly & Senate Calpers | Calstrs California Air Resources Board California Francise Tax Board California Energy Commission Department of Water Resources Department of Public Health CalTrans Department of Health Care Services Department of Fish & Wildlife Department of Justice Department of Social Services Department of Education CSU - Sacramento **UPMC** Mercy School of Nursing Elk Grove Unified School District Sacramento City Unified School District Sacramento County City of Sacramento Kaiser Permanente Sutter Health Adventist Health Amazon Intel | Google Meta | Apple PG&E | SMUD Genentech Solidigm Systems United States Army U.S. Department of Veterans Affairs

UC Agriculture & Natural Resources

UC Agricultural Experiment and Cooperative Extension Stations CalFresh Healthy Living Programs 4-H Programs



UC Economic Impact	UC Davis		UC System			
Economic output	\$12,078.6 M		\$82,161.9 M			
Employment impact	81,339			529,119		
UC employees	people	payr	oll	people	payre	oll
UC employees (Fall 2024)	41,550	\$4,1	00 M	274,420	\$27,	400 M
UC retirees	11,050			85,200		
Federal research awards	Awards			Awards		
National Institute of Health	\$301.3 M		\$2,400 M			
National Science Foundation	\$42.4 M		\$516.9 M			
Department of Defense	\$29.0 M		\$348.0 M			
Department of Energy	\$12.2 M		\$135.8 M			
NASA	\$5.7 M			\$99.2 M		
Department of Agriculture	\$52.7 M		\$123.7 M			
Other agencies	\$109.2 M			\$3,220.9	M	
UC students	undergrac	luate	graduate	undergrad	luate	graduate
Students (fall 2024)	32,273		7,691	236,070		63,219
Total UC students	2	10,065		2	299,28	9
UC UG student aid (Fall 2024)	people	awar	ds	people	awar	ds .
UC grant	9,554	\$60.	5 M	90,525	25 \$719.2 M	
Cal grant	7,241	\$63.6	5 M	76,408	\$760).4 M
Pell grant	7,826	\$32.	5 M	82,966	\$396	5.0 M
Alumni (as of 2018)	2	241,53	0	:	2.2 mill	lion

Top companies employing UC alumni

Google	Genentech	Amazon	Meta
Appl	Intel	Disney	Salesforce
PG&E	Deloitte	Kaiser Permanente	Microsoft
Wells Fargo	Gilead Sciences	Sutter Health	Northrop Grumman