

UNIVERSITY OF CALIFORNIA State Budget Update and Approval of Proposed Increases in Student Fees for 2009-10

Patrick J. Lenz, Vice President for Budget and Capital Resources Marsha Kelman, Associate Vice President for Policy and Analysis May 7, 2009

State Budget Update

- Senate and Assembly Subcommittee Hearings
- Actions on Federal Economic Stimulus Funds
- Update on Bond Sales UC Capital Facility Projects
- May 19 Special Election

2009-10 UC Budget

- Special Session Budget Reductions
- Governor's Veto, Fund Shift
- Federal Economic Stimulus Funds
- UC Budget Shortfall
 - Special Session Budget Reductions
 - Over-enrollment, Student Access
 - UC Mandatory Cost Increases \$213.2 millio (health benefits, utilities, collective bargaining agreements, faculty merits)

\$255.0 million \$268.5 million

\$115.5 million

\$450.5 million \$115.5 million \$121.8 million \$213.2 million

Proposed Fee Increases

Registration Fee 4.2% \$36
Educational Fee 10.0%

Resident Undergraduate \$626
Resident Graduate Academic \$714

Nonresident Tuition

Undergraduate 10.0% \$2,000

Revenue and Use of Funds

- Registration Fee
 - Student services cost increases
- Educational Fee
 - \$54.2 million to be set aside for financial aid
 - Remainder used to offset budget reductions and fund cost increases
- Nonresident Tuition
 - Used to offset budget reductions and fund cost increases

\$8.0 million

\$143.6 million

\$15.2 million

2009-10 Fees for Resident Students

•	Undergraduate	\$8,720
•	Graduate Academic	\$11,221
•	Graduate Professional*	
	– Public health, public policy, IRPS	\$11,221
	– Other	\$10,207

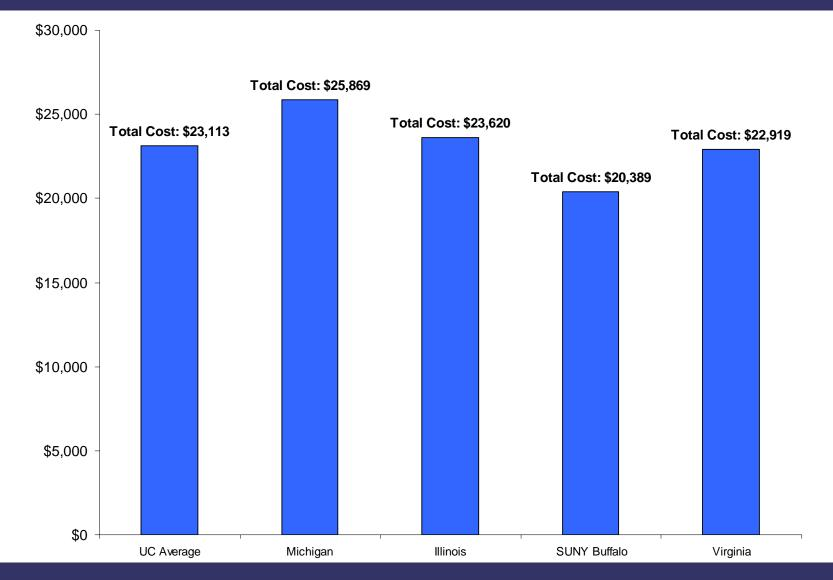
* Excludes professional degree fees.

2008-09 Fees at Comparison Institutions: Resident Students

	<u>Undergraduate</u>	<u>Graduate</u>
 SUNY Buffalo 	\$6,285	\$8,341
• University of Illinois	\$12,106	\$11,988
• University of Michigan	\$11,738	\$16,541
• University of Virginia	\$9,490	\$12,140
Comparison Average	\$9,905	\$12,253
• University of California	\$8,027	\$10,353

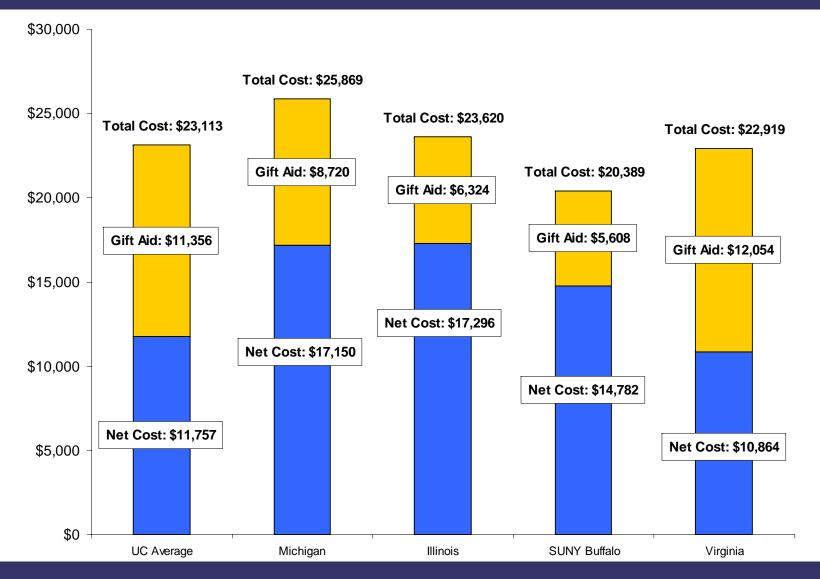
Display 8

2008-09 Average Total Cost of Attendance for Resident Undergraduate Students



Display 9

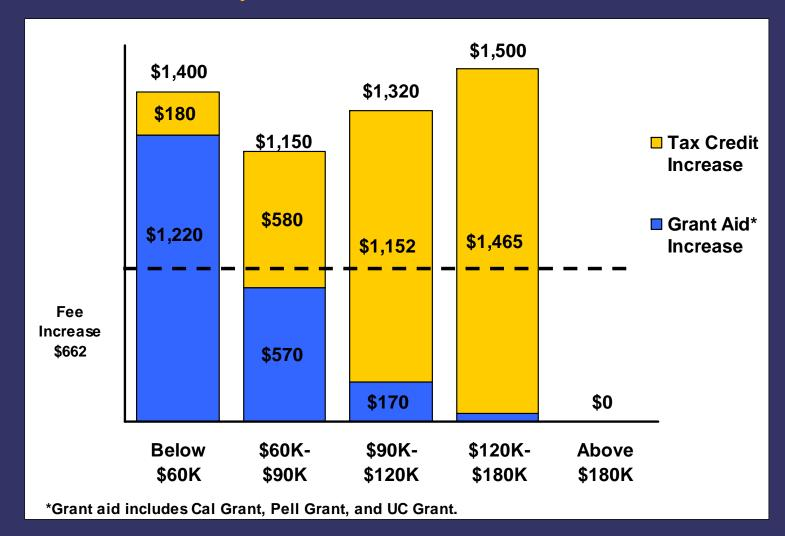
2008-09 Average Total Cost of Attendance for Undergraduate Need-based Aid Recipients



Financial Aid Enhancements in 2009-10

- Blue and Gold Opportunity Plan
- American Recovery and Reinvestment Act
 - Pell Grant expansion
 - Federal tax credit expansion

2009-10 Increases in Financial Resources Compared to Fee Increase



2009-10 Increases in Financial Resources Compared to Fee and Cost of Attendance Increases

